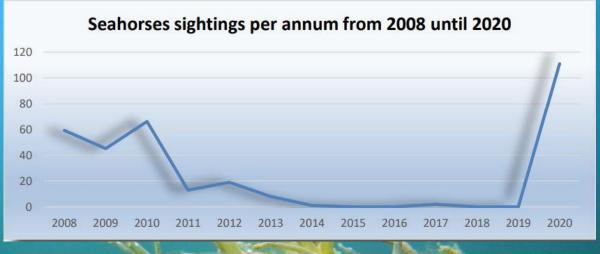


Seahorse sightings per year		
Year	Number	Survey hours
2008	59	125
2009	45	302
2010	66*	266
2011	13	151
2012	19	85
2013	8	85
2014	1	55
2015	0	51
2016	0	45
2017	2	23
2018	0	17
2019	0	14
2020	111	63

Data taken from The Seahorse Trust: Studland Seahorse Project Report, 2008-2020







### Studland Bay Marine Partnership:

















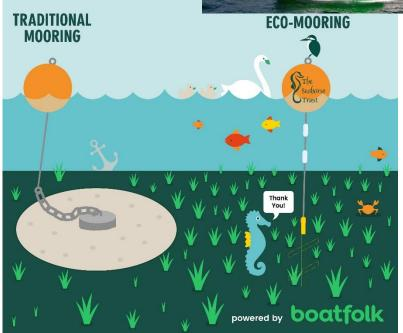


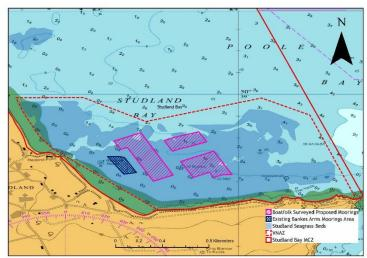


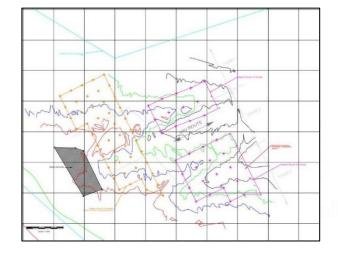


### Eco-moorings Plan










# Scientific evidence








## Consultation and awareness raising









National Trust

## Our next steps......

Secure MMO licence for 100 ecomoorings, and the funding to install them

### Future management:

- Create CIC to maintain them
- Publicly available
- Pay for mooring via app
- Local sponsorship scheme

### Ongoing engagement

- peer-to-peer
- Seagrass ambassadors

Longer term: New seagrass planting? Marine interpretation centre? Studland eco-tourism destination?

